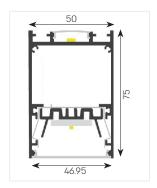


A well-designed external 50×75 mm light-line profile, which can be suspended, ceiling mounted or wall mounted, including an up & down light dispersion option. LightLine CHARISMA's sleek design makes it the right choice for those looking for plenty of light and a lighting fixture with presence. A wide range of connectors allow to create different lengths and shapes. A removable tray allows easy and quick installation, and a choice between an external or internal LED driver. Suitable for hotels, lobbies, public buildings, offices, restaurants and more.

Technical specifications:



Material: Anodized Aluminium. Coated or Coloured by choice.

Diffuser: PMMA / PC **Driver:** Vossloh-Schwabe.

Body Color: • Additional colours by special order.

Optic: Opal.

Power: Up to 30W/m

CCT: 2700K / 3000K / 4000K

Mounting Type: Ceiling mounted / Pendant / Wall mounted.


Max Length per Feed: Up to 5 m' for 15W/m model.

Up to 3 m' for 30W/m model.

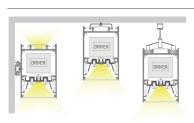
Power (W)	CCT	Width×Height (mm)	Diffuser	Luminaire's Lumen Output (lm)
15	4000K	75×50	opal	810
25	4000K	75×50	opal	1,350
30	4000K	75×50	opal	1,610

Data shown is for a few of the available models. The luminaires are available in different colour temperatures, optics, lumen outputs and power. ** Tolerance: -- 10%.

Photometric curves:



Mounting Options:



Various Accessories and Connectors Available:



























